The Panama Chair is fun and minimal. Crafted with durable 16mm solid legs and a 5mm laser-cut seat base and backrest, this playful yet sturdy design is built to endure the toughest demands of commercial environments.

DIMENSIONS Seat 450 x 450 Height of Seat 450 Height of backrest 720

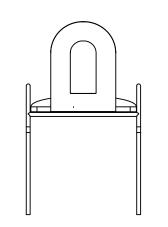
SEAT AND BACK MATERIAL Upholstery in leather, fabric or high performance vinyl, powder coated steel.

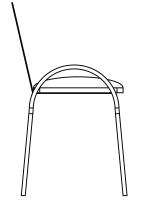
FRAME MATERIAL AND OPTIONS Steel frame finished in powder coat, can be produced in brushed stainless.

CUSTOMISATIONS Colourway, upholstery selection.

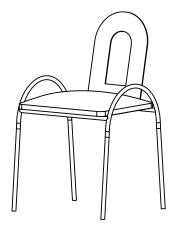
USE Suitable for indoor use, can be configured for outdoor use.

Starting Price: \$490









## **Remington Matters**